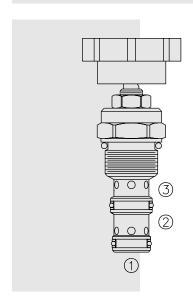
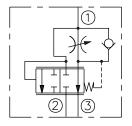
FR10-33 Flow Regulator, Pressure Compensated

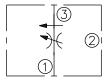


SYMBOLS

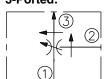
USASI/ISO:



2-Ported:



3-Ported:



DESCRIPTION

A screw-in, cartridge-style, adjustable orifice, pressure-compensated, manuallyoperated, bypass-type hydraulic flow regulating valve. It can be used as a prioritytype flow regulator or a restrictive-type 2-way flow regulator when the bypass port (port 2) is blocked.

OPERATION

The FR10-33 maintains a constant flow rate from 3 regardless of load pressure changes in the system downstream of ③, or in the bypass leg at ②. Reverse flow (3 to 1) bypasses the control orifice.

The regulated flow increases from closed to fully open, with counter-clockwise rotation of the knob.

Note: When used as a bypass flow control in applications where the priority flow port will be blocked by external valving, bypass pressure drop will increase unless a small amount of leakage is provided for the priority port. Consult factory.

FEATURES

- Bypass port 2 may be fully pressurized.
- Fine low-torque adjustment.
- Hardened steel parts for long life.
- Quiet, modulated response.
- · Industry common cavity.

RATINGS

Operating Pressure: 240 bar (3500 psi)

Flow Rate: 3-ported regulated flow: 0–13 lpm (0–3.5 gpm) 2-ported regulated flow: 0–12 lpm (0–3.2 gpm)

Note: For higher flow rates, see the FR10-39 valve (page 5.382.1)

Input Flow: 3-ported: 0–19 lpm (0–5 gpm) nominal; 0–26 lpm (0–7 gpm) max.

Internal Leakage: 33 cc/minute (2 cu. in./minute) at 207 bar (3000 psi)

Adjustment Torque Required: 1.7 Nm (15 inch-pounds) at 207 bar (3000 psi)

Temperature: -40 to 120°C Filtration: See page 9.010.1

Fluids: Mineral-based or synthetics with lubricating properties at viscosities of

7.4 to 420 cSt (50 to 2000 ssu)

Installation: No restrictions; See page 9.020.1

Cavity: VC10-3; See page 9.110.1

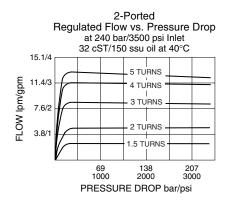
Cavity Tool: CT10-3XX; See page 8.600.1 Seal Kit: SK10-3X-MM; See page 8.650.1

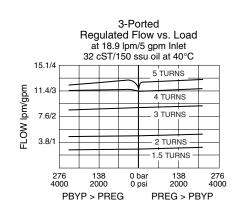
Knob Kit: Part Number 6113160

PERFORMANCE (Cartridge Only)

Regulated Flow vs. Turns

103 bar/1500 psi at Port 3 2-Ported: at 123 bar/1800 psi inlet pressure 3-Ported: at 19 lpm/5 gpm inlet flow 32 cST/150 ssu oil at 40°C 15.1/4 11.4/3 FLOW lpm/gpn 3-Ported 7.6/2 2-Ported 3.8/1 **TURNS**

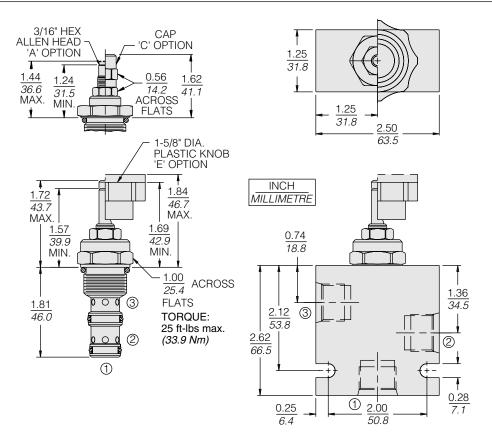


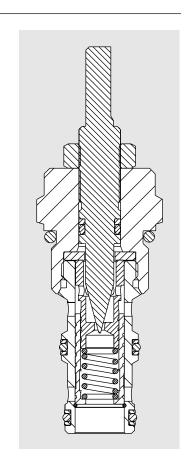




FR10-33

DIMENSIONS





MATERIALS

Cartridge: Weight: 0.30 kg. (0.68 lbs.); Steel with hardened work surfaces. Zinc-plated exposed surfaces. Buna N O-rings and polyester elastomer back-ups standard.

Standard Ported Body: Weight: 0.36 kg. (0.80 lbs.); Anodized highstrength 6061 T6 aluminum alloy, rated to 240 bar (3500 psi); see page 8.010.1. Ductile iron and steel bodies available; consult factory.

TO ORDER

